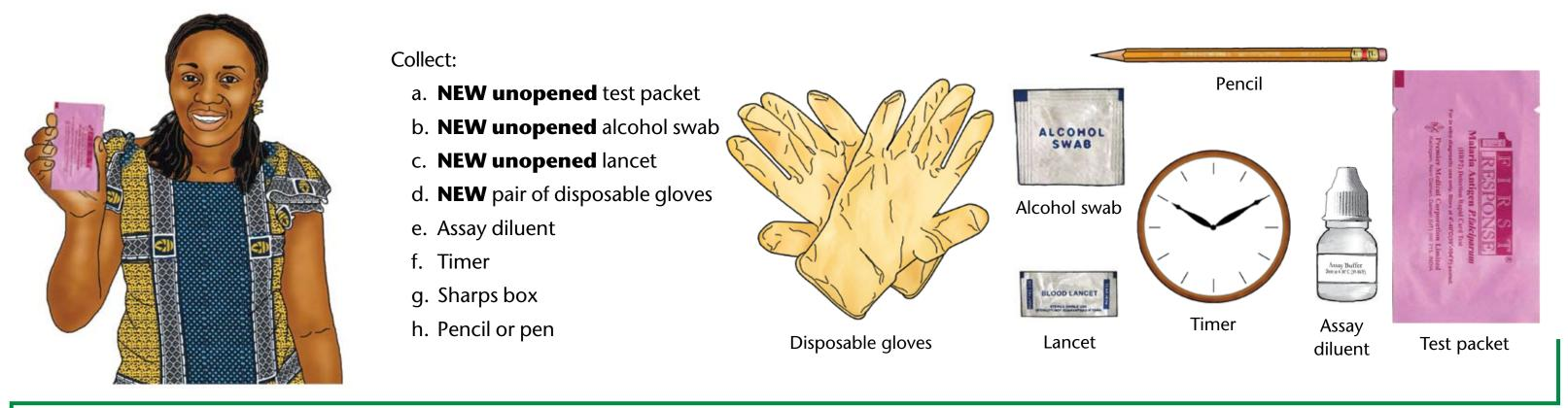
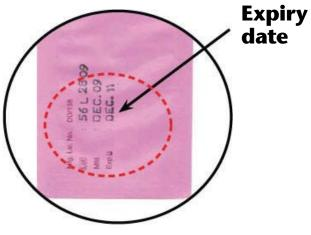
How To Do the Rapid Test for Malaria

Modified for training in the use of the First Response Malaria HRP2 (II3FRC30) Test for falciparum malaria



READ THESE INSTRUCTIONS CAREFULLY BEFORE YOU BEGIN.

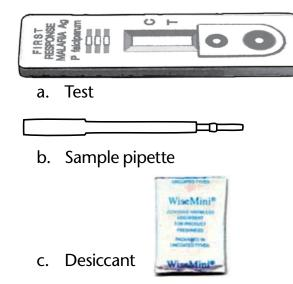
1. Check the expiry date on the test packet.



2. Put on the gloves. Use new gloves for each patient.



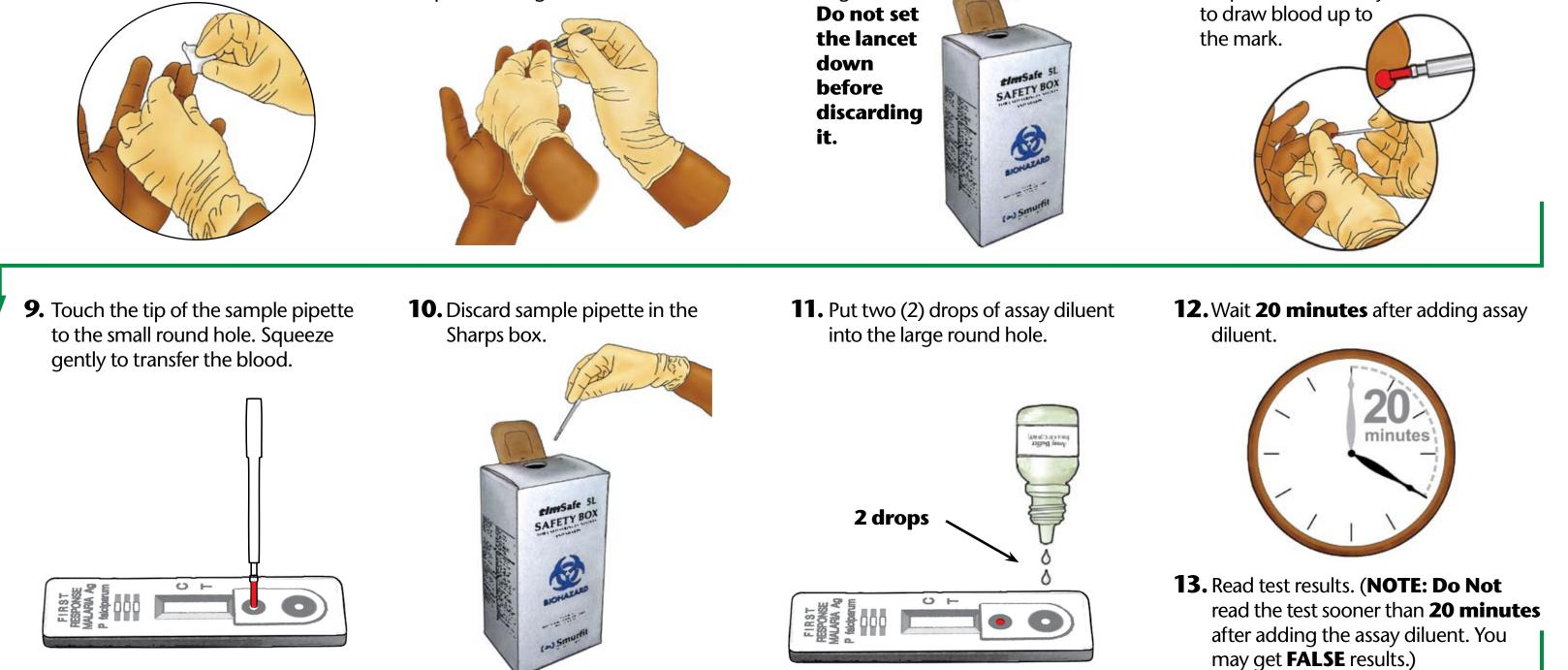
3. Open the packet and remove:



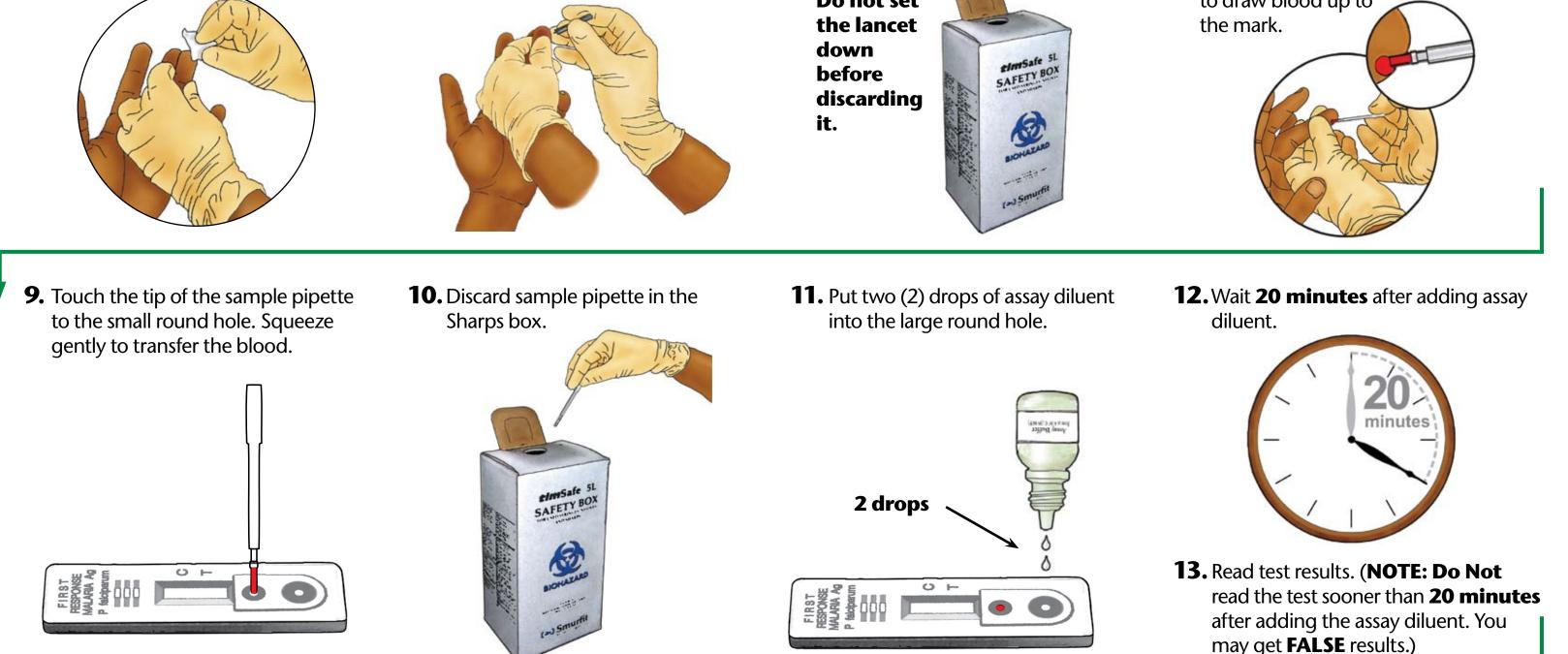
4. Write the patient's name on the test.



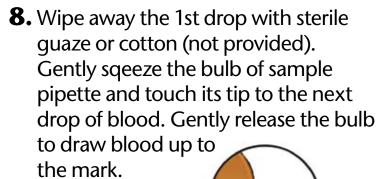
5. Open the alcohol swab. Grasp the 4th finger on the patient's left hand. Clean the finger with the alcohol swab. Allow the finger to dry before pricking.



6. Open the lancet. Prick patient's finger to get a drop of blood. Do not allow the tip of the lancet to touch anything before pricking the patient's finger.



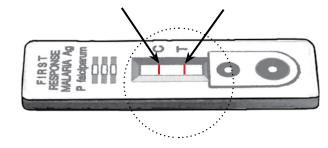
7. Discard the lancet in the Sharps box immediately after pricking finger.



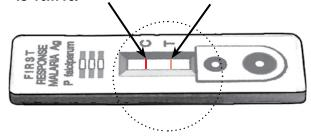
14. How to read the test results:

POSITIVE

A line in "C" AND a line in "T" means the patient **DOES** have *falciparum* malaria.

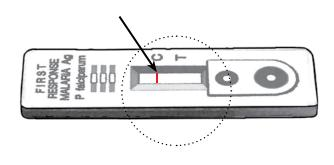


The test is **POSITIVE** even if the line in "T" is faint.



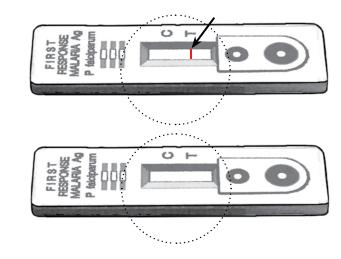
NEGATIVE

A line in "C" and NO LINE in "T" means the patient **DOES NOT** have *falciparum* malaria.



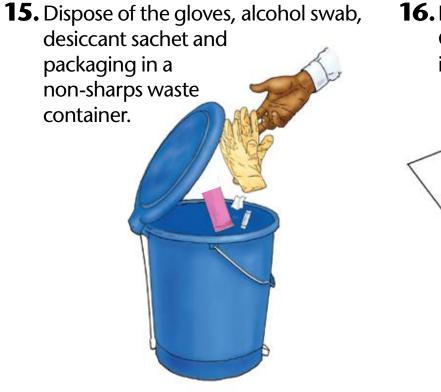
INVALID RESULT

NO LINE in "C" and a line or no line in "T" means the test is **INVALID**.



Repeat the test using a new RDT if no control line appears.

If no line appears in "C," repeat the test using a **NEW unopened** test packet and a **NEW unopened** lancet.



16. Record the test results in your CHW register. Dispose of cassette in non-sharps waste container.



NOTE: Each test can be used **ONLY ONE TIME**. Do not try to use the test more than once.



Produced by the Foundation for Innovative New Diagnostics (FIND) from generic material developed jointly by the World Health Organization (WHO), United States Agency for International Development (USAID), University Research Co., LLC (URC), Special Programme for Research and Training in Tropical Diseases (TDR), Malaria Consortium and Zambia National Malaria Control Centre.

Prepared on August 9, 2010. Since manufacturers' instructions may have changed after this job aid was produced, all details should be cross-checked against manufacturer instructions in the product insert of the test in use.